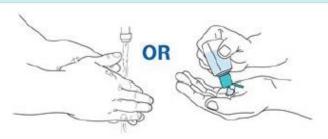
# How to put on your PPE (donning)

# SEQUENCE FOR PUTTING ON PPE

Put on PPE before patient contact and generally before entering the patient room

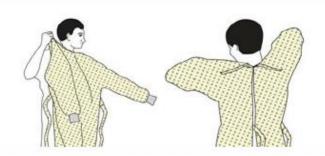
## HAND HYGIENE

· Wash hands or use an alcohol based hand rub.



#### GOWN

- Fully cover torso from neck to knees, arms to end of wrists, and wrap around the back.
- · Fasten at the back of neck and waist.



## MASK

 Secure ties or elastic bands at middle of head and neck.



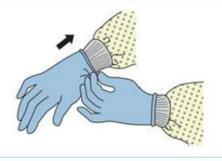
### PROTECTIVE EYEWEAR OR FACE SHIELD

· Place over face and eyes and adjust to fit.



## **GLOVES**

· Extend to cover wrist of isolation gown.



Reference: NHMRC Australian Guidelines for the Prevention and Control of Infection in Healthcare (2019)

